



# Horus

ACCESS THE ELIPSON EXPERIENCE

## **Horus**

#### ACCESS THE ELIPSON EXPERIENCE

The brand-new **HORUS** range of speakers is renewed, to the delight of audiophiles everywhere, offering versatile models with an unbeatable price/performance ratio. A complete package of bookshelf, floorstanding and centre loudspeakers offering precise and realistic sound reproduction for both music and home cinema enjoyment.

#### **ELEGANCE & HARMONY**

30 years on from the original, the Horus range has evolved its own refined style, complemented by a modern design available in 3 finishes: Black - Carbon / Light Wood - Beige / Walnut - Dark Grey. The elegant contrast between the front panel and the cabinetry allows the loudspeakers to blend easily into any interior. The intense black envelope of the carbon finish is perfectly suited to the world of home cinema.

### PRECISION & PERFORMANCE

All of Elipson's expertise in designing precise and musical loudspeakers is reflected in this range of affordable loudspeakers. Acoustically designed as a 2.5-way for the floorstanding speaker and 2-way for the bookshelf and centre speaker, the Horus loudspeakers are composed of the same 130mm low-midrange drivers made of cellulose pulp surfaced with glass fibre and 25mm silk dome tweeter made of neodymium for perfect sound cohesion. Elipson's long standing experience in the careful design of crossovers for the famous Prestige Facet, Heritage and Legacy ranges can also be found in this new Horus range. Finally, the front bass-reflex loading principle of the models allows for easy placement of the speakers in any room.

#### **EXTREMELY VERSATILE**

Composed of a bookshelf loudspeaker, a floorstanding loudspeaker, a centre loudspeaker and an active subwoofer, the Horus range brings all the experience of Elipson's know-how to those music lovers who prefer rich timbres, luminosity and softness of the treble spectrum, controlled presence of the bass and an airy sound image, for a stereo or home-cinema installation.

### THE REVIVAL RANGE







### Horus 11F

Floorstanding loudspeaker

The Elipson Horus 11F floorstanding loudspeaker condenses all of Elipson's experience and know-how into a carefully designed speaker that offers exceptional musicality for this price category.

This elegant floorstanding loudspeaker, acoustically designed as a 2.5-way, is composed of two 130mm (5") cellulose pulp bass-midrange drivers with a glass fibre coating and a 25mm (1") neodymium silk dome tweeter, for perfect sonic cohesion. Finally, the front bass-reflex design allows for easy placement of the speakers in any room.

With a height of 85cm and a width of 17.5cm, the Horus 11F loudspeaker can be easily integrated into the vast majority of homes. The small footprint and the three available finishes make it an easy to fit into any configuration. The spikes of the floor-standing loudspeaker are removable and thus facilitate exact positioning.

### Horus 6B

Bookshelf loudspeaker

The Elipson Horus 6B bookshelf loudspeaker offers, in a compact format, an astonishing musicality for its price. Condensing all of Elipson's experience and know-how, this elegant passive loudspeaker reproduces a magnificent, airy sound image and an articulate extension of the bass register that is astonishing for its size. Its great acoustic versatility allows it to be used in a stereo or multi-channel home cinema installation.


Designed as a 2-way speaker, it is composed of a 130 mm low-midrange speaker made of cellulose pulp surfaced with glass fibre and a 25 mm silk dome tweeter made of neodymium, all of which offer a perfect sound cohesion.

### Horus 10C

Center loudspeaker

The Elipson Horus 10C centre loudspeaker is dedicated to home cinema compositions and allows you to create a complete surround system at an affordable price.

2-way acoustic design, it is composed of a 130 mm low-midrange speaker made of cellulose pulp surfaced with glass fibre and a 25 mm neodymium silk dome tweeter. The Horus 10C is the same configuration as the Horus 11F floorstanding loudspeaker, offering perfect sonic cohesion when listening to films or concerts. Loaded according to the front bass-reflex principle and although of reduced size, it respects the sonic density of the voices, freeing itself from any "pinched" reproduction in the midrange.





Туре

Floorstanding loudspeaker - 2.5 way Acoustics - Bass - reflex

Port

Flared - Front ported for lower load - Tuned

Freq.: 45 Hz

Power

120 W RMS

**Drive units** 

Mid-Woofers: 2 x 5" Mixed of glass fiber and

paper

Tweeter: 1" silk dome - Neodynium

Crossover - Fc

2800 Hz - 12 dB / 12 dB

Frequency response (±3dB)

40 - 25 000 Hz

Recommended power amplifier

50 - 200 W

Sensitivity

 $90 \, dB / 1W / 1m$ 

Nominal impedance

6 Ohms

Minimum impedance

4,3 Ohms @ 190 Hz

Terminal

Single wire

DIMENSIONS WEIGHT **Dimensions** 

H850 (875 with base) x W175 x D250 (270 with grille)

Net weight (unit)

13 kg

**PACKAGING** 

**Packaging dimensions** 

L363 x H914 x D255 mm

Gross weight (pair)

15 kg

FINISHES

PRODUCTS CODES

表示

Finish

Light wood - Beige

**Finition** 

SKU

ELIHOR11FLWB

**EAN** 

3700795193211

**Finish** Walnut-Dark grey

Black - Carbon

SKU

SKU

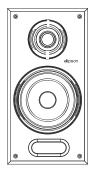
ELIHOR11FWNDG


**EAN** 3700795193235

ELINOKTIFVVIVDG

FAN

ELIHOR11FBKC







Туре

Bookshelf loudspeaker - 2 way - Bass - reflex

Port

Front ported - Tuned Freq. : 55 Hz

Power 70W RMS

**Drive-units**Mid-Woofers: 5" Mixed of glass fiber and paper

Tweeter: 1" silk dome - Neodynium

Crossover - Fc

3000 Hz - 12dB/12dB

Frequency response (±3dB)

55 - 25 000 Hz

Recommended power amplifier

30 - 120 W

Sensitivity

87 dB / 1W / 1m

Nominal impedance

8 Ohms

Minimum impedance

6,4 Ohms @ 280 Hz

**Terminal** 

Single wire

DIMENSIONS WEIGHT **Dimensions** 

 $H340 \times L175 \times D250$  (270 with grille)

Net weight (unit)

5 kg

**PACKAGING** 

**Packaging dimensions** 

L380 x H410 x D313 mm

Gross weight (pair)

12 kg

**FINISHES** 

PRODUCTS CODES

**Finish** 

Light wood - Beige



Finish

Walnut-Dark grey



Finition

Black - Carbon

SKU

ELIHOR6BLWB

SKI

ELIHOR6BWNDG

EAN

**EAN** 

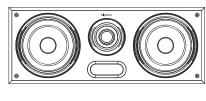
3700795193174

3700795193150

SKU

ELIHOR6BBKC

EAN







Type

Center loudspeaker - 2 way - Bass - reflex

Event

Front ported - Tuned Freq. : 62 Hz

Power

100 W RMS

Haut-parleurs

Mid-Woofers: 2 x 5" Mixed of glass fiber and

paper

Tweeter: 1" silk dome - Neodynium

Crossover - Fc

2500 Hz - 12 dB / 12 dB

Frequency response (± 3dB)

52 - 25 000 Hz

Recommended power amplifier

30 - 150 W

Sensitivity

91 dB / 1W / 1m

Impedance

6 Ohms

**Terminal** 

Single wire

DIMENSIONS WEIGHT

**Dimensions** 

H175 x L450 x D250 (270 with grille)

Net weight (unit)

6,2 kg

PACKAGING

**Packaging dimensions** 

L313 x H215 x D490 mm

Gross weight (pair)

7,5 kg

**FINISHES** 

\_

PRODUCTS CODES

**Finish** 

Light wood - Beige

\_\_\_\_\_

**Finish** Walnut-Dark grey

Finition

Black - Carbon

ELIHOR10CBKC

SKU

SKU

ELIHOR10CWNDG

ELIHOR10CLWB

EAN

3700795193181

EAN

3700795193198

EAN

The subwoofer



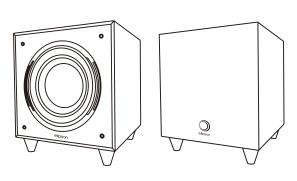






is coming

SOON





Type

Powered subwoofer with passive radiator "Down firing"

Drive-unit

Active & passive woofers: 8"

Frequency response (±3dB)

33 Hz - 200 Hz (±3 dB)

Output power

150 W RMS Class D

Subsonic Filter

24 dB to 25 Hz

Variable cut-off frequency

40 Hz to 200 Hz

Phase selector

0° / 180°

Auto On/Off

Auto

Inputs

Stereo line level (low level)

DIMENSIONS WEIGHT Dimensions without feet

H280 x L280 x D280 mm

Dimensions with feet

H323 x L280 x D280 mm

Net weight

8 kg

PACKAGING

Dimensions packaging

L390 x D375 x H410 mm

**Gross weight** 

11 kg

FINISHES

-

PRODUCTS CODES

Finish

Light wood - Beige

Finish

Walnut-Dark grey



Finition

Black - Carbon

SKU

ELIHOR8SLWB

ELIHOR8SBKC

**EAN** 

3700795193242

SKU

SKU

ELIHOR8SWNDG

EAN

3700795193266

EAN

## FINISH LIGHT WOOD - BEIGE



## FINISH WALNUT - GREY



## FINISH BLACK - CARBON



